

Overall indicators


Global Index

Level of Agreeance: (Scale width: 5)

Overall Satisfaction With This Course: (Scale width:

5)

Course Recommendation: (Scale width: 5)



av.=2.6 dev.=1.4

av.=3.4 dev.=1.2

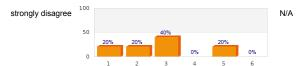
av.=2.6 dev.=1.5

av.=2.2 dev.=1.6

Survey Results

3. Level of Agreeance:

3.1) Instructions for course activities and assignments were clear.



av.=2.8 md=3 dev.=1.5

3.2) The workload in this course was well distributed throughout the term.



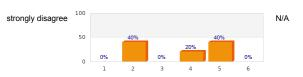
n=5 av.=3.8 md=4 dev.=1.1

3.3) The course was delivered as outlined in the syllabus.



n=5 av.=4 md=4 dev.=0.7

3.4) Assessments/exams were based on material covered in assignments, readings, lectures, videos, group activities, etc.



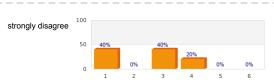
n=5 av.=3.6 md=4 dev.=1.5

3.5) The instructor made learning relevant to my field of study, career, or degree.



n=4 av.=3.5 md=4 dev.=1

3.6) The instructor used a variety of instructional methods (examples: group discussions, student presentations, student activities, lab activities, online discussions, video assignments, case studies, etc.)



n=5 av.=2.4 md=3 dev.=1.3

N/A

3.7)	The instructor provided timely feedback on my assignments.	strongly disagree	50 0	20%	0%	3	_	0% 0% 5 6	N/A	n=5 av.=3.2 md=4 dev.=1.3
3.8)	The instructor exhibited professional behavior, treated students respectfully, and used appropriate language during class.	strongly disagree	100 50 0	0%	20%	0% 3	40%	0% 5 6	N/A	n=5 av.=4 md=4 dev.=1.2
3.9)	The instructor provided grades within the stated timeframe.	strongly disagree	100 50 0	20%	0%	3	20%	0% 5 6	N/A	n=5 av.=3.2 md=3 dev.=1.5
3.10)	The instructor was accessible to answer questions and explain material outside of class according to office hours.	strongly disagree	100 50 0	0%	0%	60%	20%	0%	N/A	n=5 av.=3.6 md=3 dev.=0.9
4.	Overall Satisfaction With This Course:									
4.1)	Please rate your overall satisfaction with the learning experience in this course.	Very Dissatisfied	100 50 0	20%	40%	20%	0%	20%	Very Satisfied	n=5 av.=2.6 md=2 dev.=1.5
5.	Course Recommendation:									
5.1)	How likely are you to recommend this course with this instructor to a friend?	Very Unlikely	100 50 0	1	40%	0%	0%	20%	Very Likely	n=5 av.=2.2 md=2 dev.=1.6
7.	Student Demographics:									
	How many credits have you completed toward your degr	ree or certific	ate′	?						
	0 - 30 co	ompleted credits)			40%	n=5
	31 - 60 co	ompleted credits							40%	
	61 - 90 co	ompleted credits							0%	
	91 + co	ompleted credits							20%	
7.2)	This course is instructed as:									
	a face	e-to-face course							60%	n=5
	a hybrid/blended course (a combination of face-to-face and on	nline instruction)							0%	
	an online synchronous (students are required to participate online at	a specific time)							0%	
	an online asynchronous (students view course materi	ials at any time)							40%	

Flo Courtne	v (GENERAL	BIOLOGY II-	LAB (BIC)L1107 222S)

^{7.3)} This term I am currently enrolled in:		
5 or less credit hours	60%	n=5
6 - 8 credit hours	20%	
9 - 11 credit hours	0%	
12 or more credit hours	20%	
7.4) My current major is:		
Bachelor of Applied Technology (BAT)	0%	n=3
Associate of Arts or Multi-Disciplinary Degree (AA)	0%	
Associate of Arts in Teaching (AAT)	33.3%	
Associate of Science (AS)	66.7%	
Associate of Applied Science (AAS) in a technical area	0%	
Certificate in a technical area	0%	
7.5) I am currently a high school student taking college courses.		
Yes	40%	n=5
No Control of the Con	60%	